Flexibility is Key in the Changing Fixed Income Landscape

Over the past 30 years, fixed income markets experienced a generational tailwind while interest rates declined to historical lows, which benefitted both active and passive fixed income investors. However, that tailwind has been dissipating, and may now have ended following the Federal Reserve's (the Fed) December announcement that it had raised the federal funds rate for the first time since 2006.

The Fed emphasized that it will take a gradual, data-dependent approach to further increases, and we believe rates will remain low for a prolonged period. Nonetheless, the Fed's move means that the tailwind fixed income investors had been enjoying has now finished. In addition, the market environment has become more complex, creating a more challenging environment for fixed income investors.

Despite these increasing challenges, opportunities to preserve capital and seek additional return remain. Specifically, the fixed income team ("we") at TD Asset Management ("TDAM") believes that moving from a passive solution to an active one affords investors greater flexibility and may assist them in meeting their objectives. We outline our rationale below.

An Evolving Index

The low yield environment has contributed to notable changes in the Barclays U.S. Aggregate Bond Index (the standard fixed income benchmark in the U.S.), with a significant increase in the Index's duration¹ and a marked decrease in the quality of the corporate bonds included in the Index. It is important for passive investors to be aware of these changes as their investments track the entire Index and are exposed to all its inherent risks.

Longer Duration

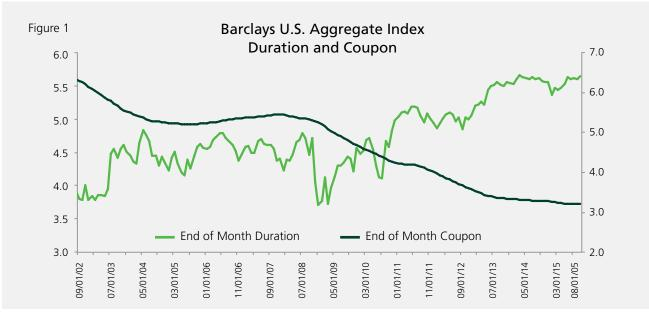
Over the past few years, low yields have provided an incentive for both government and corporate bond issuers to take advantage of low financing costs, which has resulted in issuers coming to market with longer dated bonds at lower coupons. This has contributed to the extension of the Index's duration over the past decade, making it more sensitive to changes in interest rates.

Securities and Investments		
Not FDIC Insured	No Bank Guarantee	May Lose Value

¹Duration is the measure of a portfolio's overall sensitivity to a change in interest rates: the longer the duration of a portfolio, the greater the impact on the market value from a change in interest rates.



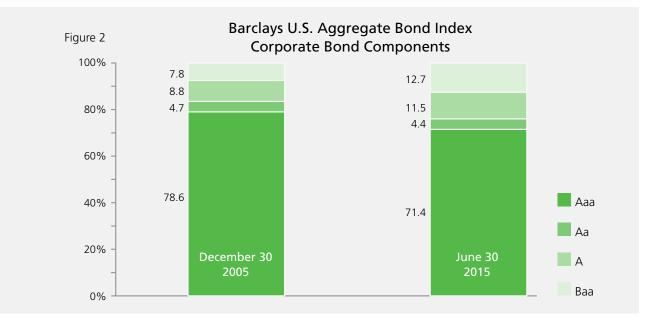
Compounding the problem is the fact that coupons are lower due to the extremely low yields of the last few years. Coupon payments (interest income) tend to be the most stable source of return as they are not affected by changes in the price of a bond, and they provide investors with some protection in a rising rate environment. Income from the coupon payments helps to cushion the impact of weak or negative returns that can result from rising rates, but coupons are low at the moment, so they provide less income to offset any potential further increases in interest rates. The combination of the Index's higher sensitivity to changes in interest rates and lower coupon payments may present challenges for investors looking to protect capital in their portfolios. To counter this, investors should consider a more flexible approach where the composition of their holdings is not dictated by the Index. Instead, taking an active approach allows investors (or their portfolio managers) to use strategic duration and yield curve positioning to help manage the overall influences of interest rate movements on a portfolio.



Source: Barclays Risk Analytics and Index Solutions Ltd., TD Asset Management

Lower Credit Quality

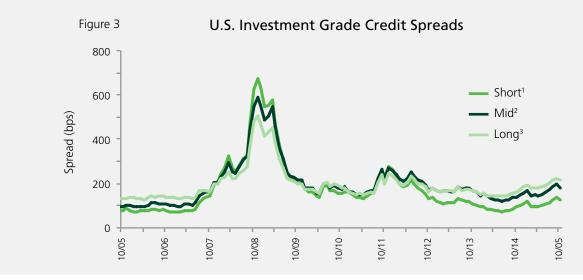
The composition of the benchmark has also changed over past decade. The Index is market weighted, which means the companies that issue the most debt have the highest weights in the Index. This has resulted in a significant increase in the number of triple-B rated bonds (the lowest investment-grade ranking) in the Index (see Figure 2).



Source: Barclays Risk Analytics and Index Solutions Ltd., TD Asset Management

While we believe that corporate credit can add significant value to portfolios, it must be properly managed. For example, investors are currently earning similar spreads on the average long-term corporate bond as they are on the average mid-term corporate bond (Figure 3), which means that investors are not earning additional spread premium for taking on additional maturity risk in corporate bonds.

Unfortunately, because passive investors naturally replicate the Index, in which capital is allocated across terms and sectors, there is little they can do to mitigate credit risk. Conversely, active investing provides the flexibility to take steps to attempt to moderate risks and/or to seek appropriate compensation for any risks undertaken. For example, when adding corporate bonds to TDAM's active fixed income portfolios, each corporate bond is vigilantly researched by our independent credit research team to characterize risks and determine if we are comfortable lending money to an issuer and over what time horizon we would be willing to do so. TDAM's portfolio management team will only invest in a security if they believe it is suitable for the portfolio and the compensation remains adequate given the level of risk. This allows them to make allocations to sectors and companies based upon valuation and credit risk, rather than how much debt a company has issued.



Source: Bloomberg Finance L.P., TD Asset Management. ¹BofA Merrill Lynch 3-5 Year U.S. Corporate Index, ²BofA Merrill Lynch 7-10 Year U.S. Corporate Index, ³BofA Merrill Lynch 15+ Year U.S. Corporate Index

Protecting Capital in a Rising Rate Environment

Although the Fed has begun to modestly raise the federal funds rate, we believe it will move slowly and cautiously and expect this to be the loosest tightening cycle in Fed history. Interest rates remain extremely low on an absolute and historical basis, and we believe they will continue to be low for a considerable time. Nonetheless, investors should be thinking about how to position their portfolios to protect capital in a rising rate environment.

There are two primary approaches to help protect portfolios from rising rates:

- Reduce the portfolio's sensitivity to interest rates
- Increase yield, which provides a cushion that can help to offset the impact of rising yields

Given the Index's increased sensitivity to interest rates and lower coupons, it is not ideally positioned for a rising rate environment, and passive investors may find it challenging to meet their goals. On the other hand, active management can utilize both of these approaches to help investors navigate the challenging market environment. For example, to help protect our clients' capital, we have made efforts to reduce our active portfolios' sensitivity to interest rates by:

- Strategically positioning portfolios' interest rate exposure along the yield curve.
- Emphasizing securities that typically provide a higher yield, such as corporate securities. Securities with little or no spread (such as Treasuries) are more sensitive to interest rate changes due to their low coupons, and they are likely to underperform in a rising rate environment. We also believe that, in the event of rising rates driven by economic improvement, credit spreads may tighten, which typically benefits corporate bonds.

Summary

We believe flexibility is required in today's landscape of low yields and potentially higher rates. The current market environment requires a dynamic approach that utilizes diverse strategic and tactical sources of added value. Rather than taking an approach that accepts the inherent risks of the Index, we think investors can benefit from TDAM's actively managed portfolios, which focus on long-term outcomes by helping investors control risks, protect capital and take advantage of opportunities.

D

TD Asset Management:

This information was prepared by TD Asset Management. The material has been reviewed and is now approved and presented for use in the United States by TD Private Client Wealth, LLC and TD Bank N.A.

Important Information

TD Private Client Group is a unit of TD Wealth[®] in the United States, which is a business of TD Bank N.A., member FDIC (TD Bank). TD Private Client Group provides its clients access to bank and non-bank products and services. Banking, investment and trust services are available through TD Bank. Securities and investment advisory products are available through TD Private Client Wealth LLC, member FINRA/SIPC (TDPCW). TD Asset Management USA, Inc. (TDAM USA) and Epoch Investment Partners, Inc. (Epoch) are federally registered investment advisers that provide investment management services to TD Wealth. TD Bank, TDPCW, TDAM USA, and Epoch are affiliates. All rights reserved. All trademarks are the property of their respective owners. Securities and other investment products are: not a deposit; not FDIC insured; not insured by any federal government agency; not guaranteed by TD Bank, N.A. or any of its affiliates; and may be subject to investment risk, including possible loss of value.

Investment Risks

Bonds are affected by a number of risks, including fluctuations in interest rates, credit risk, prepayment risk, and inflation risk. Corporate debt securities are subject to the risk of the issuer's inability to meet principal and interest payments on the obligation and may also be subject to price volatility due to factors such as interest rate sensitivity, market perception of the creditworthiness of the issuer and general market liquidity. High yield, lower-rated securities are subject to additional risks such as increased risk of default and greater volatility because of the lower credit quality of the issues. Interest on municipal bonds is generally exempt from federal tax. However, some bonds may be subject to the alternative minimum tax and/or state or local taxes. International investing may not be suitable for every investor and is subject to additional risks, including currency fluctuations, political factors, withholding, lack of liquidity, absence of adequate financial information, and exchange control restrictions impacting foreign issuers. These risks may be magnified in emerging markets. Past performance is no guarantee of future results. This document does not provide individual financial, legal, tax, trading or investment advice. This material should not be considered as investment advice or a recommendation of any particular security, strategy or investment product. Particular investment or trading strategies should be evaluated relative to each individual's objectives and risk tolerance. Readers are urged to seek professional advice with respect to their specific financial, legal, tax, trading or investment matters. This material is for informational purposes only and is not an offer or solicitation to buy or sell any security or other financial product or instrument. TD Bank and its affiliates and related entities are not liable for any errors or omissions in the information or for any loss or damage suffered. Graphs and charts are used for illustrative purposes only and do not reflect future values or future performance of any security, strategy, or investment product. Certain statements in this document may contain forward-looking statements ("FLS") that are predictive in nature and may include words such as "expects", "anticipates", "intends", "believes", "estimates" and similar forward-looking expressions or negative versions thereof. FLS are based on current expectations and projections about future general economic, political and relevant market factors, such as interest and foreign exchange rates, equity and capital markets, and the general business environment, assuming no changes to tax or other laws or government regulation or catastrophic events. Expectations and projections about future events are inherently subject to risks and uncertainties, which may be unforeseeable and may be incorrect in the future. FLS are not guarantees of future performance. Actual events could differ materially from those expressed or implied in any FLS. A number of important factors including those factors set out above can contribute to these digressions. You should avoid placing any reliance on FLS. We may not update any FLS. This material contains the current opinions of the authors but not necessarily those of TD Bank and its affiliates and related entities, and such opinions are subject to change without notice. The statements contained herein are based on material believed to be reliable, but are not guaranteed. Benchmarks are shown for comparative purposes only. A comparison between a Strategy or Model and a benchmark should not be understood to mean there will be a correlation between the Strategy's or Model's returns and the returns of the benchmark, nor should it be understood to mean the Strategy or Model will invest in any specific securities that comprise the benchmark. Benchmarks are unmanaged and their returns do not include any sales charges or fees, which costs would lower performance. It is not possible to invest directly in a benchmark. TD Bank and its affiliates and related entities provide services only to qualified institutions and investors. This material is not an offer to any person in any jurisdiction where unlawful or unauthorized. No part of this publication may be reproduced in any form, or referred to in any other publication, without express written permission. Barclays Risk Analytics and Index Solutions Ltd. is an independent wholly owned subsidiary of Barclays Bank PLC. Bloomberg and Bloomberg com are trademarks and service marks of Bloomberg Finance L.P., a Delaware limited partnership, or its subsidiaries. All rights reserved. All trademarks are the property of their respective owners. The TD logo and other trade-marks are the property of The Toronto-Dominion Bank or a wholly owned subsidiary, in Canada and/or other countries. ©2016, TD Bank, N.A.