

# **WAAC Perspectives**

EB

TD Wealth Asset Allocation Committee (WAAC)

## **Key Themes**

- Expectations for corporate earnings continue to decline, however, in our view, earnings growth projections for North American equities remain too optimistic given the deteriorating economic backdrop. We expect further downward earnings revisions to be a headwind to equity markets in the coming quarters.
- 2. We expect the trend of economic normalization that started in 2022 will continue in 2023. Global growth is showing clear signs of slowing, and capital markets remain uncertain and volatile. The risk of recession remains elevated, and while the recent deceleration in inflation may have widened the path toward a "soft landing", it is unlikely to prompt a complete policy pivot or rate cuts in the near term. Interest rates may remain higher for longer which could keep financial conditions restrictive.
- 3. Over the next 12-18 months, we continue to see a broad range of opportunities in fixed income markets, with the potential for accretive returns in the form of income as well as capital gains. We believe fixed income may outperform equities over this period. Bonds can also provide diversification benefits, reduce overall portfolio volatility and preserve capital.
- 4. We believe that an allocation to alternative assets such as commercial mortgages and infrastructure can benefit client portfolios. Alternative assets can provide inflation protection and attractive absolute returns, while acting as long-term portfolio stabilizers via their diversification benefits and less correlated income streams.

# **Positioning Changes**

Asset	From	То	Rationale
Investment Grade (IG) Corporate Bonds	Modest Overweight	Neutral	Canadian IG spreads appear more attractive than U.S. and global markets but have rallied materially year-to-date. We still see compelling investment opportunities for lower duration (5-years and shorter) corporate bonds given that all-in yields remain elevated relative to historical levels. However, U.S., European, and Canadian corporate bond spreads with higher durations have all become less attractive, causing us to see modestly more downside risk than upside opportunities.
Gold	Modest Overweight	Neutral	Gold has been trading near the high end of its current range due to seasonality, central bank buying, and U.S. Dollar weakness. Central banks' purchases of gold were well above historical averages in 2022 and if this returns to more normalized levels, it could be a headwind for the price of gold. It appears that gold is factoring in the current elevated levels of inflation, and we have concerns that if inflation subsides, and interest rates remain near current levels, this could hinder the price of gold.

# **Equities Modest Underweight**

(excluding China)

#### Modest Underweight We expect earnings estimates to be revised downwards amid high rates and the resulting slowing economy. We also expect rate hikes to stall in 2023 if inflation continues to trend lower. The effects of higher rates remain to be seen. Canadian but we anticipate that Canada could see a mild recession in 2023. That said, the Canadian economy has proven resilient **Equities** so far, with employment numbers remaining strong and financial system solid. High consumer debt levels and a weak domestic real estate market remain as headwinds for the Canadian economy. **Modest Underweight** Well into the current earnings season, S&P 500 Index companies have reported modest topline growth, however, earnings-per-share have shown mid-single digit declines, U.S. which is evidence of margin degradation. Additionally, the U.S. economic outlook for 2023 remains weak and could weigh **Equities** on company earnings. There is also some uncertainty over the U.S. Federal Reserve's policy actions and whether the economy will escape recession. We maintain a modest underweight outlook for U.S. equities as a result. Neutral While the market is more comfortable now that inflation is trending down, investors remain concerned with slowing corporate profit growth. Uncertainty also remains with the **International** magnitude and duration of a potential recession in 2023 if policy mistakes by developed central banks make financial **Equities** conditions too restrictive for too long. We believe quality and valuation will be desirable attributes to weather market volatility in international equity markets. **Modest Overweight** As China begins its reopening plan, we expect to see an increase in demand for travel and leisure, luxury goods, energy and commodities, and we expect global supply Chinese chains to return to some sense of normalcy. Chinese equities could see relative outperformance over the next 12-18 **Equities** months. However, the reopening is unlikely to proceed in a straight line, so investors should expect some choppiness along the way. Neutral Emerging markets equities, like many of their global **Emerging** counterparts, are being challenged by persistently high inflation, concerns over global central bank monetary Market tightening, and the prospect of recession in many western **Equities** economies. Our outlook for emerging markets remains

cautious while recognizing that low relative valuations may

provide a good entry point in the coming months.

# Fixed Income Maximum Overweight Overall

## Domestic Government Bonds

#### Maximum Overweight

 North American central banks are beginning to slow the pace of policy rate hikes as inflation pressures show signs of easing at the margins. As a result, yields have stabilized at multi-year highs and government bonds remain appealing due to their potential to generate positive nominal returns over the longer term.

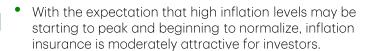
### Investment Grade Corporate Bonds

#### Neutral

 Canadian IG spreads appear more attractive than U.S. and global markets but have rallied materially year-to-date. We still see compelling investment opportunities for lower duration (5-years and shorter) corporate bonds given all-in yields remain elevated versus historical levels. However, U.S., European, and Canadian corporate bond spreads with higher durations have all become less attractive, causing us to see modestly more downside risk than upside opportunities.

### Inflation-Linked Bonds

#### Neutral



## High Yield Bonds

#### **Modest Underweight**

• Higher interest rates and a deteriorating economic backdrop will likely cause default rates for high yield bonds to rise from currently low levels. Corporate earnings will likely continue to be under pressure in the near term, eroding credit fundamentals. This could result in further volatility and downside risk for credit spreads, despite the high potential return in the sector. We expect strong credit quality to prevent high yield bonds from experiencing the extreme dislocations seen in some prior recessionary periods.

## Global Bonds-Developed Markets

#### Neutral

 Investors are increasingly paying attention to the global economic slowdown narrative, and we are starting to see some reversal of the extreme bearish sentiment and positioning in the global bond market. As bond yields have risen considerably year-to-date, some markets now offer attractive incremental yields, net of currency hedges. Non-USD-denominated bonds may also benefit from a potentially weakening U.S. currency.

## Global Bonds-Emerging Markets

#### Neutral

• The dispersion of returns within emerging markets has presented some opportunities. We are comfortable maintaining a neutral outlook as yields are attractive in some regions where central banks have proactively hiked interest rates, while bond returns will likely decline in other regions where central banks are still early in normalizing monetary policy.

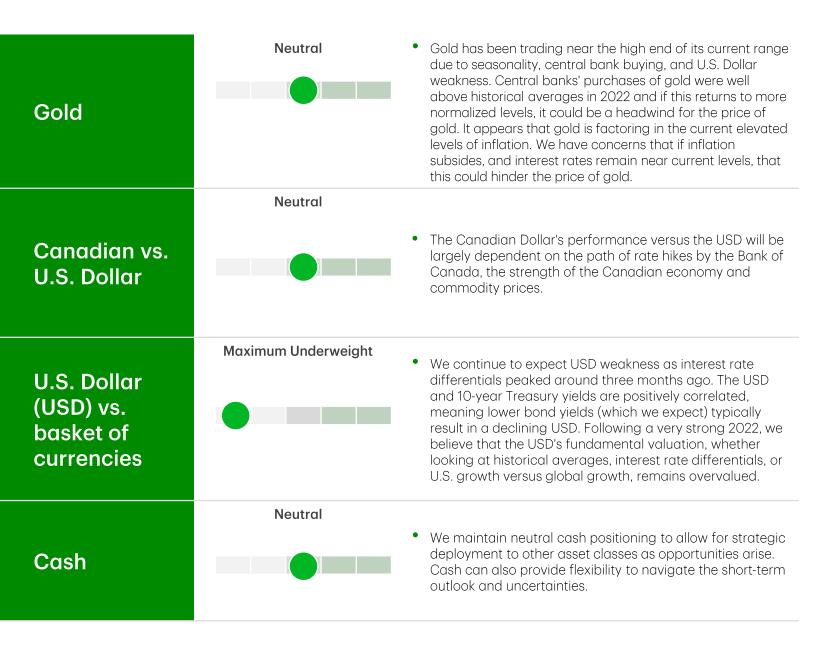
# **Alternatives**Modest Overweight Overall

#### Maximum Overweight Commercial mortgages continue to provide accretive income while insulating investor returns from the Commercial increased volatility in interest rates. Income collection via scheduled principal and interest payments remains **Mortgages** resilient while demonstrating less volatility than observed in other corners of the fixed income markets. **Modest Underweight** High inflation, rising financing costs, and mounting recessionary fears are driving flight-to-quality within the market. However, real estate fundamentals remain **Domestic** sound with supply/demand imbalances persisting within industrial and multi-family assets. Investors that are **Real Estate** broadly diversified and able to generate income growth will be better positioned to navigate the current environment Neutral We maintain a neutral weight to global real estate. Rising inflation and interest rates remain the primary risks globally. Strong institutional sponsorship, positive real estate fundamentals (i.e., low vacancy rates, rental rate Global growth), moderate development activity and conservative leverage ratios are all long-term structural **Real Estate** elements that may help support the broader real estate sector. We believe that being globally diversified within major cities and in high quality assets should help navigate through economic turbulence. **Modest Overweight** • We maintain a modest overweight to infrastructure. We believe infrastructure is well positioned to outperform relative to other asset classes through this interest rate cycle, even though rising interest rates will increase riskfree rates used to price private asset classes. Increases Infrastructure in cash flow from higher-than-expected inflation is buffering the rising rates and we anticipate core-plus portfolios may be best positioned given the embedded growth in revenue from value-add and opportunistic

# Real Assets

assets.

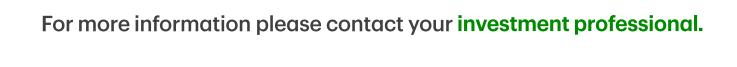
# **Sub classes**



We are always monitoring important economic and market themes and believe that maintaining a portfolio of high-quality assets is critical to long-term investment success. While there is always potential for market volatility, we encourage investors to remain focused on the long-term. We consider periods of higher volatility to be normal market behaviour that can help clear excesses and create investment opportunities.

# Summary of **Positioning**

Fixed Income  Fi		Asset Class	Maximum Underweight	Underweight	Neutral	Overweight	Maximum Overweight			
Fixed Income  Investment Grade Corporate Bonds Inflation-Linked Bonds  High Yield Bonds  Global Bonds — Developed Markets  Global Bonds — Emerging Markets  U.S. Equities  International Equities  Chinese Equities  Emerging Markets Emerging Markets Equities — Wodest Overweight Overall  Commercial Mortgages  Domestic Real Estate Infrastructure  Overall Rating N/A  Gold  Sub Classes  Government Bonds  Inflation-Linked Bonds  Modest Underweight Overall  Modest Underweight Overall  Canadian Equities  Modest Overweight Overall  Overall Rating N/A  Gold  Overall Rating N/A  Gold  Canadian Dollar vs U.S. Dollar U.S. Dollar U.S. Dollar vs. basket of currencies										
Global Bonds — Developed Markets Global Bonds — Emerging Markets  Modest Underweight Overall  Canadian Equities  U.S. Equities International Equities Chinese Equities Emerging Markets Equities — China  Modest Overweight Overall  Commercial Mortgages Domestic Real Estate Global Real Estate Infrastructure  Overall Rating N/A  Gold Canadian Dollar vs U.S. Dollar vs. basket of currencies		Government Bonds Investment Grade Corporate Bonds Inflation-Linked								
Developed Markets Global Bonds — Emerging Markets  Modest Underweight Overall  Canadian Equities  U.S. Equities International Equities Chinese Equities Emerging Markets Equities - excl. China  Modest Overweight Overall  Commercial Mortgages Domestic Real Estate Global Real Estate Infrastructure  Overall Rating N/A  Gold Canadian Dollar vs U.S. Dollar vs. basket of currencies		High Yield Bonds								
Canadian Equities  U.S. Equities  International Equities  Chinese Equities  Emerging Markets Equities – excl. China  Modest Overweight Overall  Commercial Mortgages  Domestic Real Estate Global Real Estate Infrastructure  Overall Rating N/A  Gold  Canadian Dollar vs U.S. Dollar U.S. Dollar vs. basket of currencies		Developed Markets Global Bonds —								
Equities  International Equities  Chinese Equities  Emerging Markets Equities - excl. China  Modest Overweight Overall  Commercial Mortgages  Domestic Real Estate Global Real Estate Infrastructure  Overall Rating N/A  Gold  Canadian Dollar vs U.S. Dollar U.S. Dollar vs. basket of currencies	Equities	Modest Underweight Overall								
International Equities  Chinese Equities  Emerging Markets Equities - excl. China  Modest Overweight Overall  Commercial Mortgages  Domestic Real Estate Global Real Estate Infrastructure  Overall Rating N/A  Gold Canadian Dollar vs U.S. Dollar U.S. Dollar vs. basket of currencies		Canadian Equities								
International Equities  Chinese Equities  Emerging Markets Equities – excl. China  Modest Overweight Overall  Commercial Mortgages Domestic Real Estate Global Real Estate Infrastructure  Overall Rating N/A  Gold Canadian Dollar vs U.S. Dollar vs. basket of currencies		U.S. Equities								
Emerging Markets Equities - excl. China  Modest Overweight Overall  Commercial Mortgages  Domestic Real Estate  Global Real Estate  Infrastructure  Overall Rating N/A  Gold  Canadian Dollar vs U.S. Dollar U.S. Dollar vs. basket of currencies		International Equities								
Equities – excl. China  Modest Overweight Overall  Commercial Mortgages  Domestic Real Estate  Global Real Estate  Infrastructure  Overall Rating N/A  Gold  Canadian Dollar vs U.S. Dollar vs. basket of currencies		Chinese Equities								
Alternatives/ Real Assets  Domestic Real Estate Global Real Estate Infrastructure  Overall Rating N/A  Gold Canadian Dollar vs U.S. Dollar U.S. Dollar vs. basket of currencies										
Alternatives/ Real Assets  Domestic Real Estate  Global Real Estate  Infrastructure  Overall Rating N/A  Gold  Canadian Dollar vs U.S. Dollar U.S. Dollar vs. basket of currencies		Modest Overweight Overall								
Real Assets  Global Real Estate  Infrastructure  Overall Rating N/A  Gold  Canadian Dollar vs U.S. Dollar U.S. Dollar vs. basket of currencies										
Infrastructure  Overall Rating N/A  Gold  Canadian Dollar vs U.S. Dollar U.S. Dollar vs. basket of currencies		Domestic Real Estate								
Sub Classes  Canadian Dollar vs U.S. Dollar U.S. Dollar vs. basket of currencies		Global Real Estate				_				
Sub Classes  Canadian Dollar vs U.S. Dollar U.S. Dollar vs. basket of currencies		Infrastructure								
Sub Classes  Canadian Dollar vs U.S. Dollar  U.S. Dollar vs. basket of currencies	Sub Classes	Overall Rating N/A								
U.S. Dollar U.S. Dollar vs. basket of currencies		Gold								
basket of currencies		U.S. Dollar								
Cash										
		Cash								





The information contained herein has been provided by TD Wealth and is for information purposes only. The information has been drawn from sources believed to be reliable. Graphs and charts are used for illustrative purposes only and do not reflect future values or future performance of any investment. The information does not provide financial, legal, tax or investment advice. Particular investment, tax, or trading strategies should be evaluated relative to each individual's objectives and risk tolerance. Certain statements in this document may contain forward-looking statements ("FLS") that are predictive in nature and may include words such as "expects". "anticipates", "intends", "believes", "estimates" and similar forward-looking expressions or negative versions thereof. FLS are based on current expectations and projections about future general economic, political and relevant market factors, such as interest and foreign exchange rates, equity and capital markets, the general business environment, assuming no changes to tax or other laws or government regulation or catastrophic events. Expectations and projections about future events are inherently subject to risks and uncertainties, which may be unforeseeable. Such expectations and projections may be incorrect in the future. FLS are not guarantees of future perfor- mance. Actual events could differ materially from those expressed or implied in any FLS. A number of important factors including those factors set out above can contribute to these digressions. You should avoid placing any reliance on FLS. The TD Wealth Asset Allocation Committee ("WAAC") is comprised of a diverse group of TD investment professionals. The WAAC's mandate is to issue quarterly market outlooks which provide its concise view of the upcoming market situation for the nextsix to eighteen months. The WAAC's guidance is not a guarantee of future results and actual market events may differ materially from those set out expressly or by implication in the WAAC's quarterly market outlook. The WAAC market outlook is not a substitute for investment advice. TD Wealth represents the products and services offered by TD Waterhouse Canada Inc., TD Waterhouse Private Investment Counsel Inc., TD Wealth Private Banking (offered by The Toronto-Dominion Bank) and TD Wealth Private Trust (offered by The Canada Trust Company). TD Asset Management Inc. is a wholly owned subsidiary of The Toronto-Dominion Bank. All trademarks are the property of their respective owners. The TD logo and other trade-marks are the property of The Toronto-Dominion Bank and its subsidiaries.